Zyto Dot ® 2C SPEC USP6 Break Apart Probe



Background

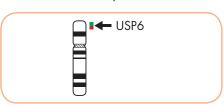
The ZytoDot® 2C SPEC USP6 Break Apart Probe (PD56) is intended to be used for the qualitative detection of translocations involving the human USP6 gene at 17p13.2 in formalin-fixed, paraffin-embedded specimens by chromogenic *in situ* hybridization (CISH). The probe is intended to be used in combination with the ZytoDot® 2C CISH Implementation Kit (Prod. No. C-3044-10/-40).

The product is intended for professional use only. All tests using the product should be performed in a certified, licensed anatomic pathology laboratory under the supervision of a pathologist/human geneticist by qualified personnel. The probe is intended to be used as an aid to the differential diagnosis of various cancers and therapeutic measures should not be initiated based on the test result alone.

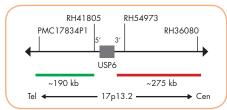
Probe Description

The Zyto*Dot* [®] 2C SPEC USP6 Break Apart Probe is composed of:

- · Digoxigenin-labeled polynucleotides (~0.50 ng/µl), which target sequences mapping in 17p13.2** (chr17:4,825,753-5,017,582) distal to the USP6 breakpoint region.
- · Dinitrophenyl-labeled polynucleotides (~0.75 ng/µl), which target sequences mapping in 17p13.2** (chr17:5,087,046-5,361,104) proximal to the USP6 breakpoint region.
- · Formamide based hybridization buffer



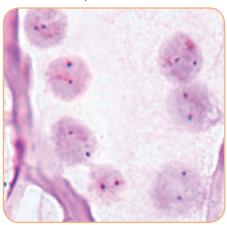
Ideogram of chromosome 17 indicating the hybridization locations.



SPEC USP6 Probe map (not to scale).

Results

In an interphase nucleus of a normal cell lacking a translocation involving the 17p13.2 band, using the ZytoDot® 2C CISH Implementation Kit, two red/green fusion signals are expected representing two normal (non-rearranged) 17p13.2 loci. A signal pattern consisting of one red/green fusion signal, one red signal, and a separate green signal indicates one normal 17p13.2 locus and one 17p13.2 locus affected by a translocation.



SPEC USP6 Break Apart Probe hybridized to normal interphase cells as indicated by two red/green fusion signals per nucleus.

Prod. No.	Product	Label	Tests* (Volume)
C-3077-100	Zyto Dot 2C SPEC USP6 Break Apart Probe C € IVD	DIG/DNP	10 (100 µl)
Related Products			
C-3044-10	Zyto Dot 2C CISH Implementation Kit C € IVD		10
	Incl. Heat Pretreatment Solution EDTA, 150 ml; Pepsin Solution, 1 ml; Wash Buffer SSC, 210 ml; 20x Wash Buffer TBS, 50 ml; Anti-DIG/DNP-Mix, 1 ml; HRP/AP-Polymer-Mix,1 ml; AP-Red Solution A, 0.1 ml; AP-Red Solution B, 4 ml; Mounting Solu		

^{*} Using 10 µl probe solution per test. [VD] labeled products are only available in certain countries. All other countries research use only! Please contact your local dealer for more information.
**According to Human Genome Assembly GRCh37/hg19

